# Lesson 8 (fr) abcdefghijklm nopqrstuvwxyz fr

A. Listen to someone say the following words. Then try to read the words.

<u>fr</u> an	Fred	<u>fr</u> ee	<u>fr</u> eeze
<u>fr</u> iend	<u>fr</u> ock	<u>fr</u> og	<u>fr</u> om
<u>fr</u> ont	<u>fr</u> ost	<u>fr</u> oze	<u>fr</u> y

B. Circle the letters that match f .

## fr: fn fm fr tr rf tn fr br dr fr lr rf fr tr lr fr


C. Write **f** r on the lines below.

fr

D. Circle f r in the words below.

Fran	frill	frog	frock
Fred	front	frost	free
frank	freeze	fresh	fruit

E. Write **fr** in the words below. Read the words that you make.



@Toni E. Norman

Letter Sounds

F. Draw lines to matching words.

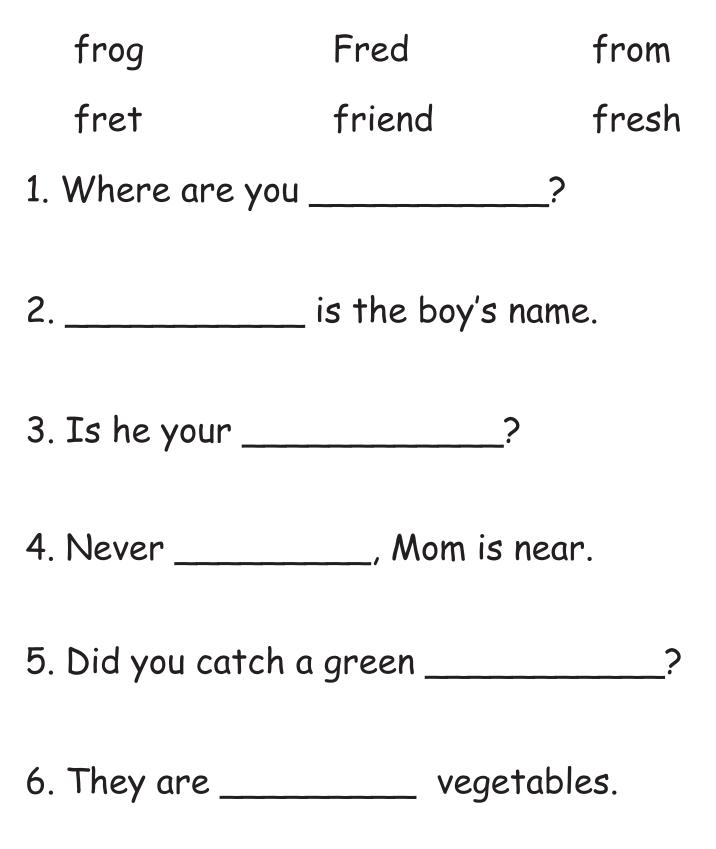
frock	frog
fret	frill
frog	from
frost	frost
frill	fret
from	frock

G. Say a sentence using each of the following words.

Fred	frog	from	freckle
free	frost	fry	friend

Letter Sounds

H. Fill in the blanks with the following words.



@Toni E. Norman

I. Match the words with the pictures.


#### freeze

frog

## fruit

fry

### friends





@Toni E. Norman

Letter Sounds

J. Write the word next to the picture.



@Toni E. Norman

K. Draw pictures to represent the following words.

frog	frown
friend	frozen

@Toni E. Norman

L. Practice writing each of the spelling words 2 times.

1.	frame	 
2.	free	 
3.	friend	 
4.	fright	 
5.	frog	 
6.	from	 
7.	froze	 
8.	fry	 

M. Practice writing the following sentences as neatly as you can.

### Fred is a friend of frogs.

Fran and her friends did not fret.

N. Write down 2 or more sentences using the words from this lesson.

#### O. Spelling Words.

1.	
6.	
7.	