Lesson 32 (spl)

spl

A. Listen to someone say the following words. Then try to read the words.

<u>spl</u> ash	<u>spl</u> at	<u>spl</u> een	<u>spl</u> endid
<u>spl</u> endor	<u>spl</u> ice	<u>spl</u> int	<u>spl</u> inter
<u>spl</u> it	<u>spl</u> otch	<u>spl</u> urge	<u>spl</u> utter

B. Circle the letters that match **spl**.

spl: sdl sql spl lsp pls srl spl pls spl pls spl spl shr orl sdl spl

C.	Write	SDI	on the	lines	below.
U .	** 1 1 1 0	-		111103	DCIOW.

spl _____ _________

D. Circle **spl** in the words below.

splash splat splint split
splendid spleen splatter splotch
splice splurge splendor splinter

E. Write splin the words below. Read the words that you make.

___ash ___at ___int

it inter een

___endid ___ice ___atter

F. Draw lines to matching words.

splotch

splash	spleen
spleen	splat
splendid	split
split	splendid

splash

splat splotch

G. Say a sentence using each of the following words.

splash	split	splinter	splat
splendid	splice	spleen	splinter

H. Fill in the blanks with the following words.

splash split splendid

splat splinter splint

1. That was a _____ idea!

2. Did you _____ the wood into two?

3. He got a _____ from the wood?

4. The food went_____ on the floor.

5. Do not _____ the water.

6. He has a _____ on the hurt arm.

I. Match the words with the pictures.

splash

\$

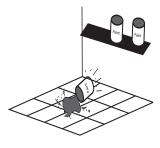
split



splendid




splat

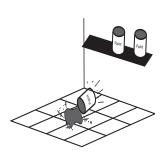


splint



J. Write the word next to the picture.







K. Draw pictures to represent the following words.

splash splint splat split

1.	splash	
2.	splat	
3.	spleen	
4.	splendor	
5.	splice	
6.	splint	
7.	splinter	
8.	split	

L. Practice writing each of the spelling words 2 times.

He got a splinter when he split the wood.
That was a splendid splash into the water!
N. Write down 2 or more sentences using the words from this lesson.

M. Practice writing the following sentences as neatly as you can.

O. Sp	pelling Words.	
1.		
2.		
3.		
4.		
5.		
6.		
7.		