Lesson 24 (sw) abcdefghijklm nopqrstuvwxyz SW

A. Listen to someone say the following words. Then try to read the words.

<u>sw</u> allow	<u>sw</u> an	<u>sw</u> am	<u>sw</u> at
<u>sw</u> eat	<u>sw</u> eet	<u>sw</u> ell	<u>sw</u> im
<u>sw</u> ine	<u>sw</u> ish	<u>Sw</u> iss	<u>sw</u> itch

B. Circle the letters that match **S W** .

SW:	sm	SW	sn	รน	SW	WS	SS	ZW
	wm	SW	sm	WS	SC	SU	SV	นร

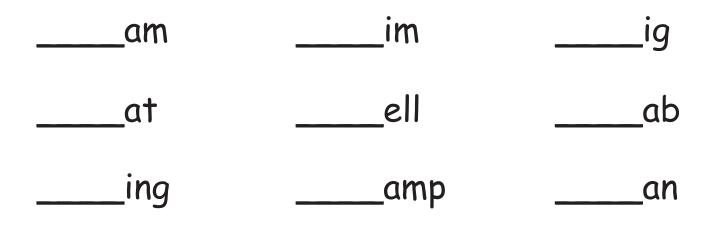
C. Write **≤**₩ on the lines below.

SW

D. Circle **SW** in the words below.

swam	swig	Swiss	swum
swell	swish	sweet	sweat
swine	swirl	switch	swift

E. Write \mathbf{S} w in the words below. Read the words that you make.



F. Draw lines to matching words.

swig	swam
swim	swat
swan	swell
swell	swan
swat	swim
swam	swig
G. Say a sentence using each of the following words.	

swan	swam	swat	Swiss
swim	swell	sweet	swing

H. Fill in the blanks with the following words.

swam	swim	swat
swan	Swiss	sweet
1	the fly, plea	se.
2. She will _	in t	he pool later.
3. I want ha	am and	cheese.
4. The choc	olate candy is	
5. That is n	ot a duck, it's a	
6. He	in the p	pool today.

@Toni E. Norman


I. Match the words with the pictures.

swan	
swim	
sweet	
swat	Sires white
swing	

@Toni E. Norman


Letter Sounds

J. Write the word next to the picture.



@Toni E. Norman

K. Draw pictures to represent the following words.



L. Practice writing each of the spelling words 2 times.

1.	swallow	
2.	sweat	
3.	sweet	
4.	swell	
5.	swim	
6.	swing	
7.	swish	
8.	switch	

M. Practice writing the following sentences as neatly as you can.

The swan swam swiftly past us.

Sue thinks the Swiss chocolate is sweet.

N. Write down 2 or more sentences using the words from this lesson.

O. Spelling Words.

1.	
3.	
6.	