## Lesson 23 (st)

## st

A. Listen to someone say the following words. Then try to read the words.

<u>st</u> ack	<u>st</u> aff	<u>st</u> em	<u>st</u> ep
<u>st</u> ew	<u>st</u> ick	<u>st</u> iff	<u>st</u> ill
<u>st</u> ock	<u>st</u> op	<u>st</u> uck	<u>st</u> uff

B. Circle the letters that match **\$** † .

C. Write **\$** † on the lines below.

st \_\_\_\_\_ \_\_\_\_\_\_\_\_\_

D. Circle **\$1** in the words below.

staff stack stiff still
stick stop stock stuff
stuck stem stair store

E. Write st in the words below. Read the words that you make.

\_\_\_aff \_\_ack \_\_\_ill

\_\_\_\_ick \_\_\_\_op \_\_\_ock

\_\_\_\_uff \_\_\_uck \_\_\_em

F. Draw lines to matching words.

still stiff

stack stub

stuck stuff

stuff stuck

stub stack

stiff still

G. Say a sentence using each of the following words.

stick stop step stuck stiff stem stair store H. Fill in the blanks with the following words.

stop stuck stack

still stuff store

1. Can you sit very \_\_\_\_?

2. You can buy it in the \_\_\_\_\_.

3. Please \_\_\_\_\_ crying!

4. Is all of this his \_\_\_\_\_?

5. Can she \_\_\_\_\_ all the blocks up?

6. The sticker is \_\_\_\_\_ on you.

I. Match the words with the pictures.

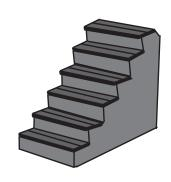
star

stop

stem

step

stick



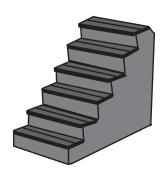









J. Write the word next to the picture.











K. Draw pictures to represent the following words.

stack stop stick step

1.	stack	
2.	staff	
3.	stem	
4.	still	 
5.	stock	 
6.	stop	
7.	stuck	
8.	stuff	

L. Practice writing each of the spelling words 2 times.

O. 5p	elling Words.	
1.		 
2.		 
4.		
5.		
6.		
7.		