## Lesson 11 (kn)

## k n

A. Listen to someone say the following words. Then try to read the words.

<u>kn</u> ack	<u>kn</u> ee	<u>kn</u> eel	<u>kn</u> ew
<u>kn</u> ife	<u>kn</u> ight	<u>kn</u> it	<u>kn</u> ob
<u>kn</u> ock	<u>kn</u> ot	<u>kn</u> ow	<u>kn</u> uckle

B. Circle the letters that match kn.

kn: nk In tn kn kr cn sn kn km cn an nk kn km on dn

C	Write	k n	on the	lines	helow	

kn		

D. Circle kn in the words below.

knee	know	knock	knob
knot	knife	knit	knock
knew	knee	kneel	known

E. Write  $k \, n$  in the words below. Read the words that you make.

ee	eel	i†
ob	ot	ack
ow	ock	ew

F. Draw lines to matching words.

know	known
knock	knit
knit	knot
knot	know
known	knee
knee	knock

G. Say a sentence using each of the following words.

know	kneel	knight	knife
knew	knock	knee	knot

H. Fill in the blanks with the following words.

knee	knock	knife

## 6. Cut your meat with a \_\_\_\_\_.

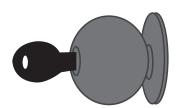
I. Match the words with the pictures.

knot

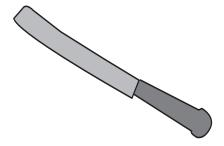
knife



knit




kneel



knob



J. Write the word next to the picture.



K. Draw pictures to represent the following words.

knee knob knuckle knot

1.	kneel	
2.	knew	
3.	knife	 
4.	knight	 
5.	knock	
6.	knit	 
7.	knot	
8.	know	

L. Practice writing each of the spelling words 2 times.

Do you know how to use the knife?
Knock before you turn the door knob.
N. Write down 2 or more sentences using the words from this lesson.

M. Practice writing the following sentences as neatly as you can.

1.		

O. Spelling Words.