## Lesson 2 (ad)

a d


A. Listen to someone say the following words. Then try to read the words.

a<u>dd</u> b<u>ad</u> d<u>ad</u> h<u>ad</u> l<u>ad</u> m<u>ad</u> p<u>ad</u> s<u>ad</u>

B. Circle the letters that match ad.

ad: ad od da ap ad aq ad af ad ap ed

C. Trace the letters with your fingers then color in the letters below.



D. Write ad on the lines below.

ad \_\_\_\_\_ \_\_\_

E. Circle ad in the words below.

mad sad add bad had pad

F. Write ad in the words below. Read the words that you make.

m\_\_\_\_\_

D\_\_\_\_

d\_\_\_\_\_

f\_\_\_\_

G. Draw lines to matching words.

pad	add
dad	bad
had	sad
add	dad
sad	pad
bad	had

H. Say a sentence using each of the following words.

mad sad add bad had dad

I. Match the words with the pictures.

dad

sad

mad

add

bad








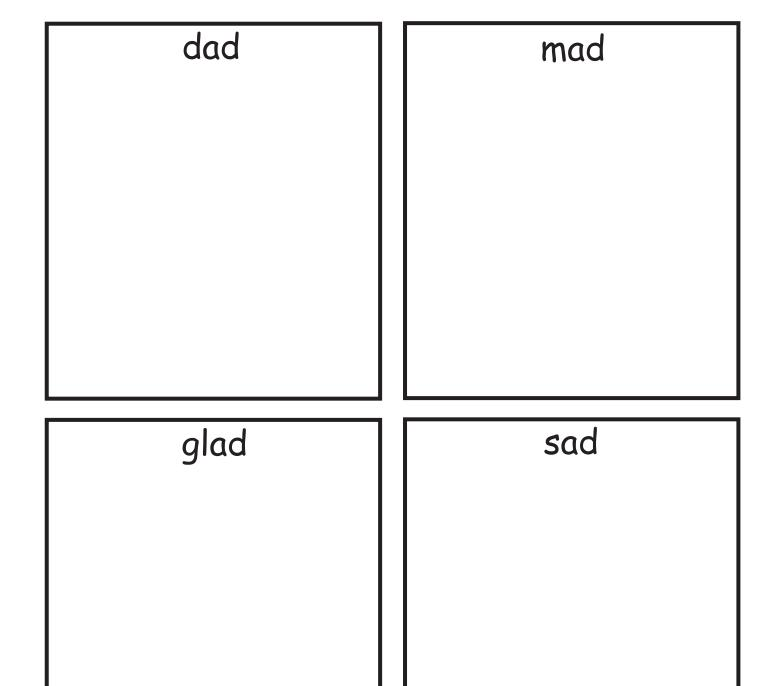


J. Write the word next to the picture.





K. Draw pictures to represent the following words.



1.	add	 
2.	bad	
3.	dad	 
4.	fad	
5.	had	 
6.	mad	
7.	pad	
8.	sad	

L. Practice writing each of the spelling words 2 times.

M. Practice writing the following sentences as neatly as you can.
Tad is sad not mad.
Dad had a bad day.
N. Write down 2 or more sentences using the words from this lesson.

	ve someone read the spelling words from section L. Write down the words the lines below.
1	
4	
5. <sub>.</sub>	
6	
7	
8	