Lesson 29 (ub)

u b

A. Listen to someone say the following words. Then try to read the words.

B. Circle the letters that match **ub**.

C. Trace the letters with your fingers then color in the letters below.



D. Write **ub** on the lines below.

ub _____ ___

E. Circle **ub** in the words below.

cub hub rub tub sub nub

F. Write **u b** in the words below. Read the words that you make.

c h r

t____ s___ n___

G. Draw lines to matching words.

rub	cub
tub	hub
hub	tub
cub	rub
nub	dub
dub	nub

H. Say a sentence using each of the following words.

cub dub rub nub tub sub

I. Match the words with the pictures.


cub

tub

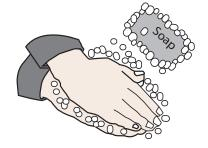
rub

sub

hub








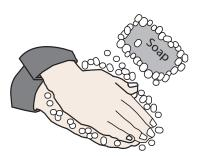


J. Write the word next to the picture.



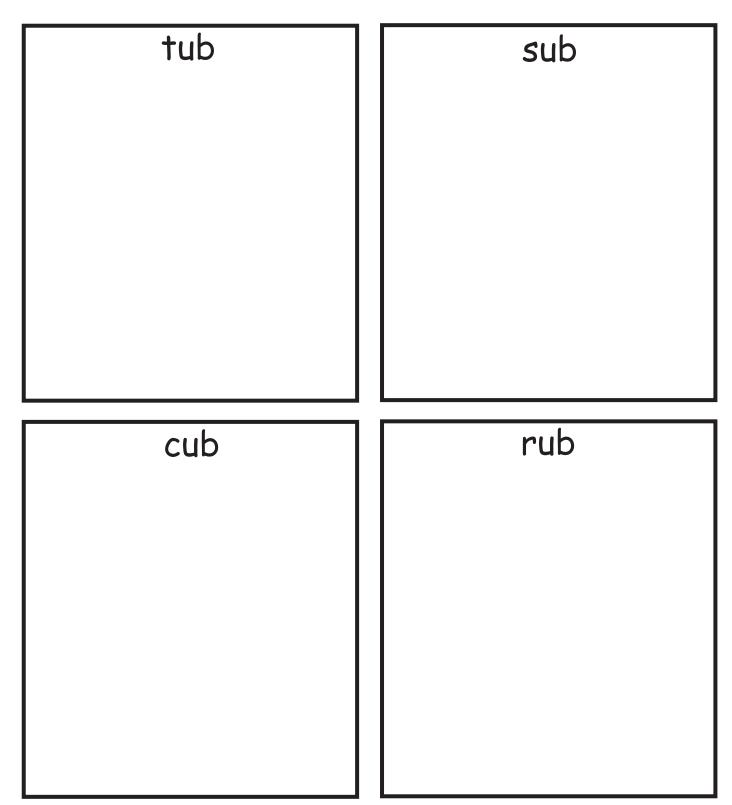








K. Draw pictures to represent the following words.



1.	cub	
2.	dub	
3.	hub	
4.	nub	
5.	rub	
6.	sub	
7.	tub	
8.	stub	

L. Practice writing each of the spelling words 2 times.

M. Practice writing the following sentences as neatly as you can.
Can you rub a cub?
Don't eat your sub in the tub.
N. Write down 2 or more sentences using the words from this lesson.

on the lines below.
•
•
•
•
•
•
•