## Lesson 18 (in) abcdefghijklm nopqrstuvwxyz


A. Listen to someone say the following words. Then try to read the words.

b <u>in</u>	fi <u>n</u>	in	<u>in</u> n
p <u>in</u>	s <u>in</u>	t <u>in</u>	w <u>in</u>

B. Circle the letters that match **in**.

in:	i†	ni	in	on	un	en	in	on
	in	an	ni	is	if	in	if	in

C. Trace the letters with your fingers then color in the letters below.



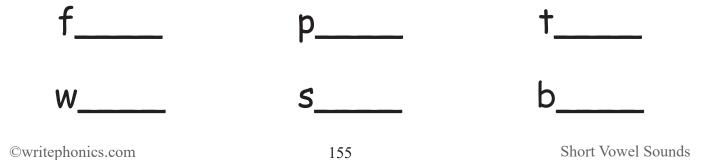
D. Write **in** on the lines below.

in

E. Circle **in** in the words below.

fin pin tin win inn sin

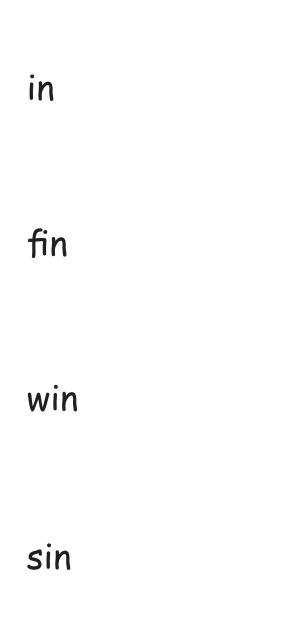
F. Write **in** in the words below. Read the words that you make.




G. Draw lines to matching words.

W	in			in	
ir	n			pin	
ti	in			fin	
fi	n			tin	
р	in			inn	
ir	١			win	
H. Say a se	entence using ea	ach of the fo	llowing words.		
fin	pin	tin	win	in	sin

I. Match the words with the pictures.




pin

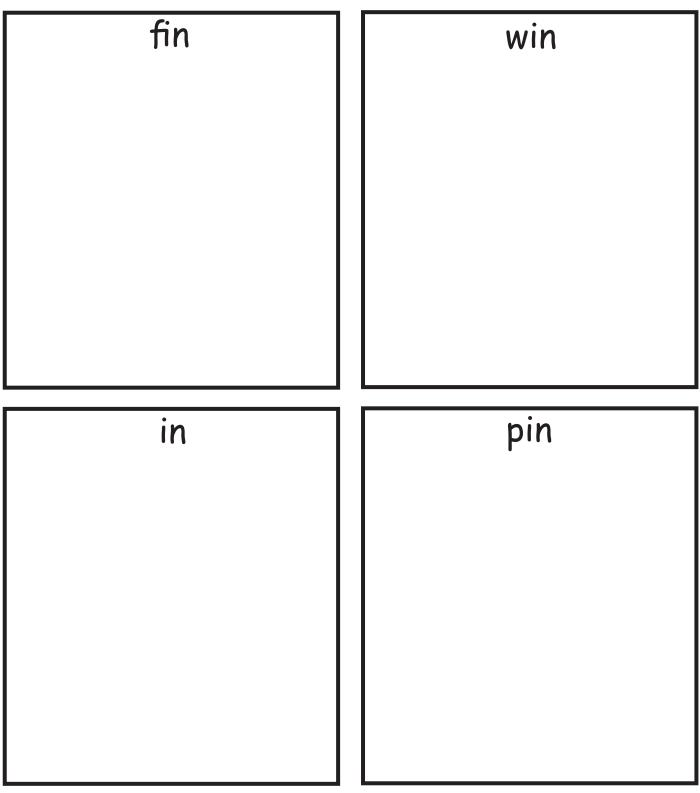


Short Vowel Sounds

J. Write the word next to the picture.



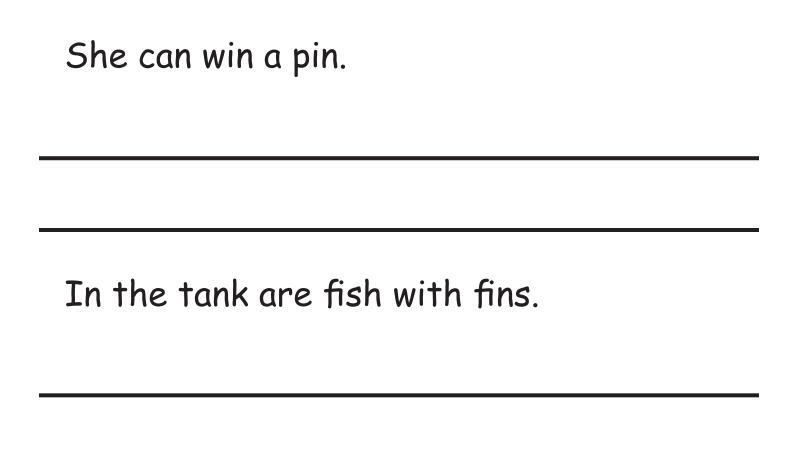
K. Draw pictures to represent the following words.



L. Practice writing each of the spelling words 2 times.

1.	in	 
2.	bin	 
3.	fin	 
4.	kin	 
5.	pin	 
6.	sin	 
7.	tin	 
8.	win	 

M. Practice writing the following sentences as neatly as you can.



N. Write down 2 or more sentences using the words from this lesson.

©writephonics.com

O. Have someone read the spelling words from section L. Write down the words on the lines below.

1.	