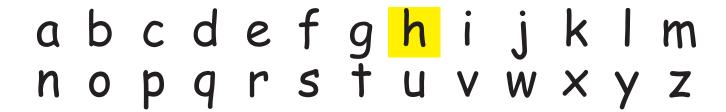
## Lesson 8 (h)



A. Learn the name and the sound of the letter



B. Find and circle the letter h in the alphabet below.

## abcdefghijklm nopqrstuvwxyz

C. Find and circle the letter H in the alphabet below.

## ABCDEFGHIJKLM NOPQRSTUVWXYZ

43

Letter Sounds

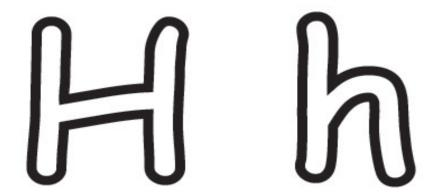
D. Circle the letters that match 1.

h: hmthsnhogl frhhnhqajm

E. Circle the letters that match H.

H: N H S T U H F I G H F B H N H J H R

F. Trace the letter H h with your finger. Color the letters below.



@writephonics.com Letter Sounds

G. Trace the gray letters and then write the letters on the line below.

h

H

H. Circle the letter h in the words below.

him the have hat his right then help he she

I. Write in the words below. Hove someone read the words to you.

im

t\_\_\_\_e

\_\_\_ave

\_\_\_\_is

\_\_\_alf

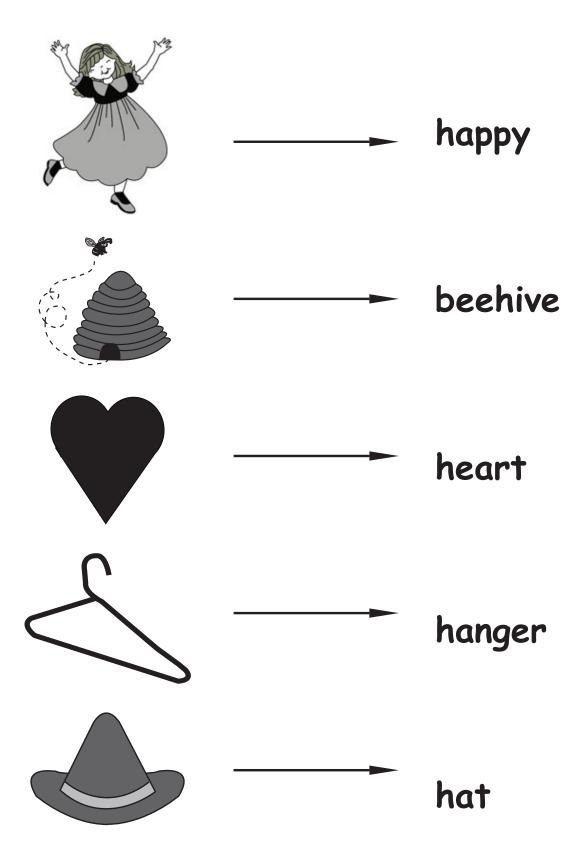
rig\_\_\_t

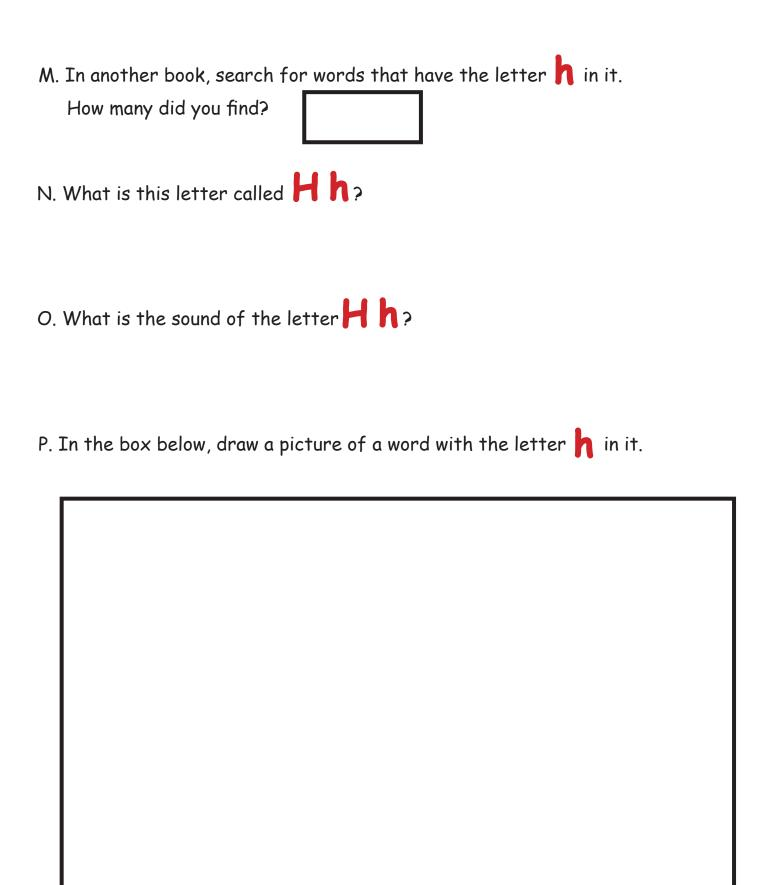
J. Draw lines to the matching letters.

g a
a
h
h
c
b
c

K. Have someone say the names and sounds of the letters you have learned. Write those letters on lines below.

## L. Circle the letter h in the words below.





@writephonics.com Letter Sounds