Lesson 3 (c)

abcdefghijklm nopqrstuvwxyz

A. Learn the name and the sound of the letter



B. Find and circle the letter **C** in the alphabet below.

abcdefghijklm nopqrstuvwxyz

C. Find and circle the letter C in the alphabet below.


ABCDEFGHIJKLM NOPQRSTUVWXYZ

D. Circle the letters that match C.

c: copscbcdan eaqckmcxrc

E. Circle the letters that match C.


F. Trace the letter **C C** with your finger. Color the letters below.



@writephonics.com Letter Sounds


G. Trace the	e gray letters a	nd then write the le	etters on the line	e below.
C -				
<i>C</i> _				
H. Circle the	e letter C in t	he words below.		
cat	act	can	car	kick
scab	cab	lock	cast	soccor
I. Write C	in the words	below. Hove someoi	ne read the word	ls to you.
a	†	ar	ra	k
ba	_k	an	ast	

J. Draw lines to the matching letters.

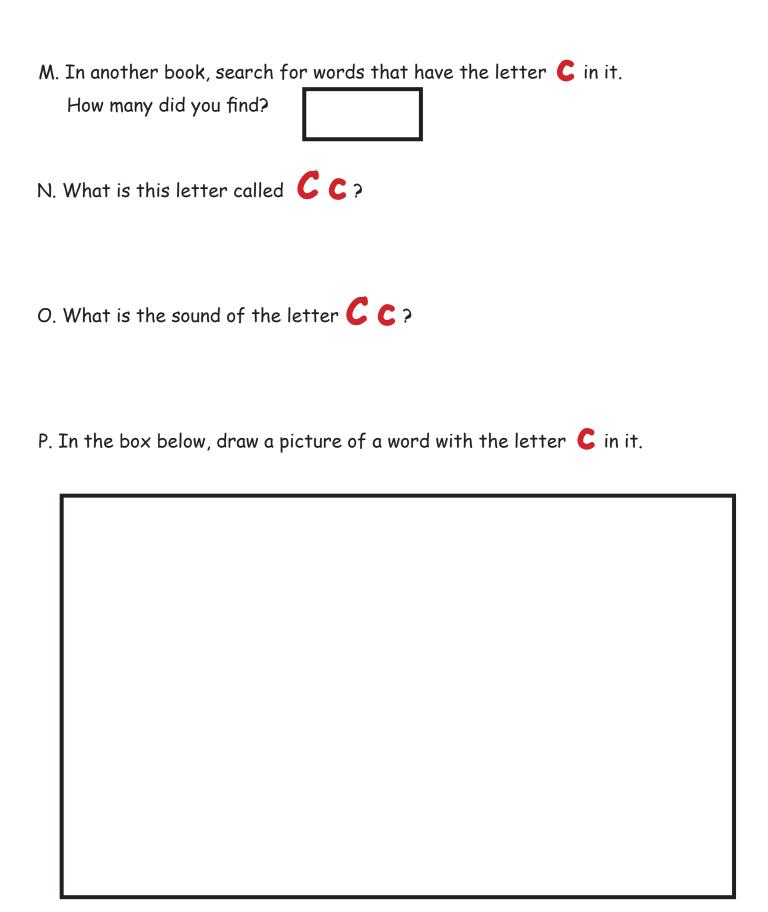


K. Have someone say the names and sounds of the letters you have learned. Write those letters on lines below.

L. Circle the letter **C** in the words below.



@writephonics.com Letter Sounds



@writephonics.com Letter Sounds