## Lesson 25 (y)

abcdefghijklm nopqrstuvwxyz

A. Learn the name and the sound of the letter



Note: See workbook, "Long Vowel Sounds", lessons 30 for long and other sounds with letter "i".

Note: See workbook, "Long Vowel Sounds", lessons 31 for short sounds with letter "e".

B. Find and circle the letter  $\gamma$  in the alphabet below.

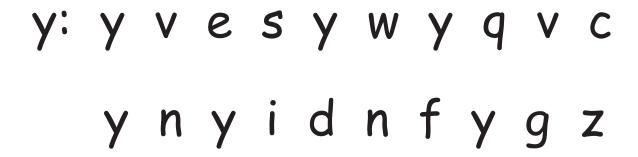
## abcdefghijklm nopqrstuvwxyz

C. Find and circle the letter  $\gamma$  in the alphabet below.

## ABCDEFGHIJKLM NOPQRSTUVWXYZ

@writephonics.com Letter Sounds

D. Circle the letters that match  $\mathbf{Y}$ .



E. Circle the letters that match  $\mathbf{Y}$ .

F. Trace the letter **y** with your finger. Color the letters below.





G. Trace the gray letters and then write the letters on the line below.

Y

H. Circle the letter  $\mathbf{y}$  in the words below.


yes boy yo-yo buy fly try cry toy year yell

I. Write  $\mathbf{y}$  in the words below. Hove someone read the words to you.

\_\_\_es bo\_\_\_\_o-\_o

bu\_\_\_\_ fl\_\_\_ m\_\_\_\_


J. Draw lines to the matching letters.

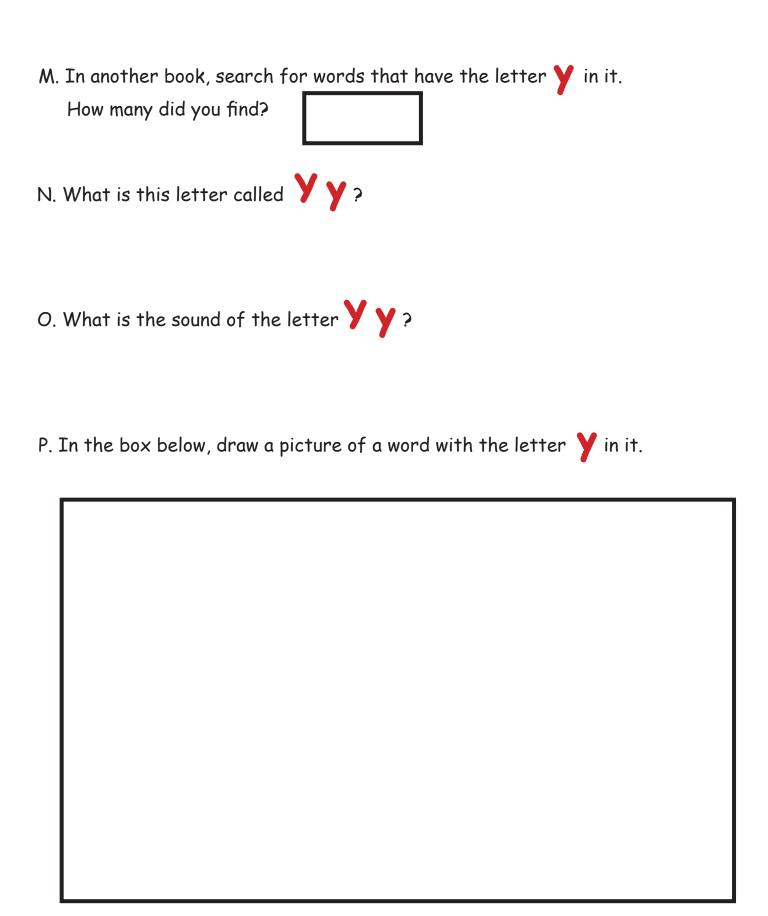


K. Have someone say the names and sounds of the letters you have learned. Write those letters on lines below.

@writephonics.com Letter Sounds

## L. Circle the letter $\mathbf{y}$ in the words below.





@writephonics.com Letter Sounds