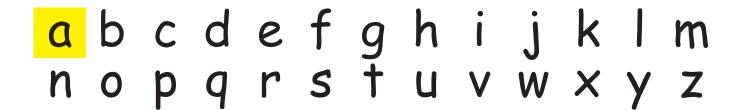
Lesson 1 (a)



A. Learn the name and the sound of the letter



Note: See workbook, "Short Vowel Sounds", lessons 1-8 for short sounds with letter "a". Note: See workbook, "Long Vowel Sounds", lessons 1-7 for long and other sounds with letter "a".

B. Find and circle the letter **Q** in the alphabet below.

abcdefghijklm nopqrstuvwxyz

C. Find and circle the letter \bigwedge in the alphabet below.

ABCDEFGHIJKLM NOPQRSTUVWXYZ

1

D. Circle the letters that match \mathbf{Q} .



E. Circle the letters that match A.

F. Trace the letter $oldsymbol{A}$ $oldsymbol{Q}$ with your finger. Color the letters below.





G. Trace the gray letters and then write the letters on the line below.

a

A

H. Circle the letter (1 in the words below.

cat act at hat tap
as bat last map bag

I. Write (1) in the words below. Hove someone read the words to you.

c____t

r____q


t____p

h t

c____t


m____n

J. Draw lines to the matching letters.



K. Have someone say the names and sounds of the letters you have learned. Write those letters on lines below.

L. Circle the letter **(1)** in the words below.



@writephonics.com Letter Sounds

Μ.	In another book, search for words that have the letter (1) in it. How many did you find?
N.	What is this letter called $oldsymbol{A}$ $oldsymbol{Q}$?
О.	What is the sound of the letter $oldsymbol{A}$ $oldsymbol{Q}$?
Р.	In the box below, draw a picture of a word with the letter $oldsymbol{\mathbb{Q}}$ in it.

@writephonics.com Letter Sounds