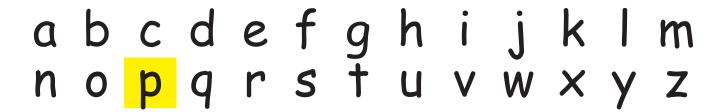
Lesson 16 (p)



A. Learn the name and the sound of the letter



B. Find and circle the letter p in the alphabet below.

abcdefghijklm nopqrstuvwxyz

C. Find and circle the letter \mathbf{P} in the alphabet below.

ABCDEFGHIJKLM NOPQRSTUVWXYZ

D. Circle the letters that match \mathbf{p} .

p: bppqaplsdr wkphpdnpbz

E. Circle the letters that match \mathbf{P} .

P: NTPSPLPNB BPRAPRTHP

F. Trace the letter \mathbf{P} \mathbf{p} with your finger. Color the letters below.





G. Trace the gray letters and then write the letters on the line below.

P ____

H. Circle the letter p in the words below.

pup pan hop hope help pen lap pig past pop

I. Write p in the words below. Hove someone read the words to you.

__o_ ast to____

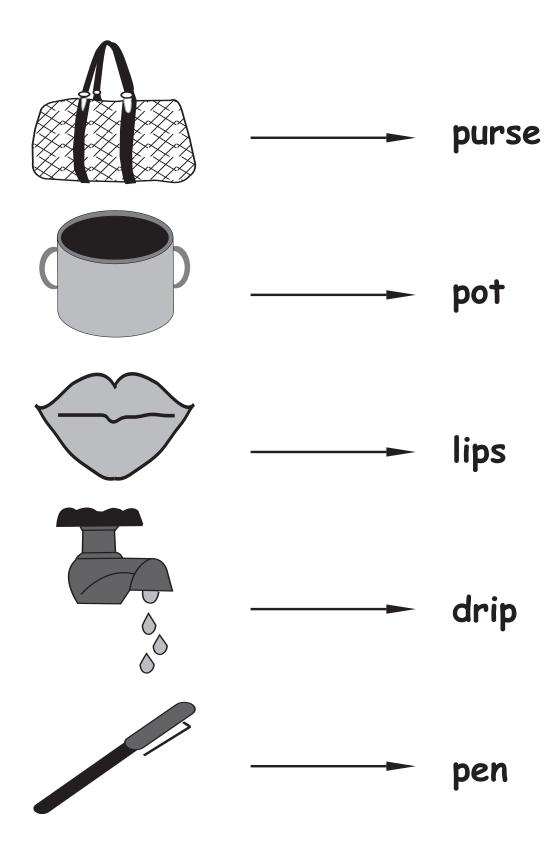
ho____e hel____en

J. Draw lines to the matching letters.

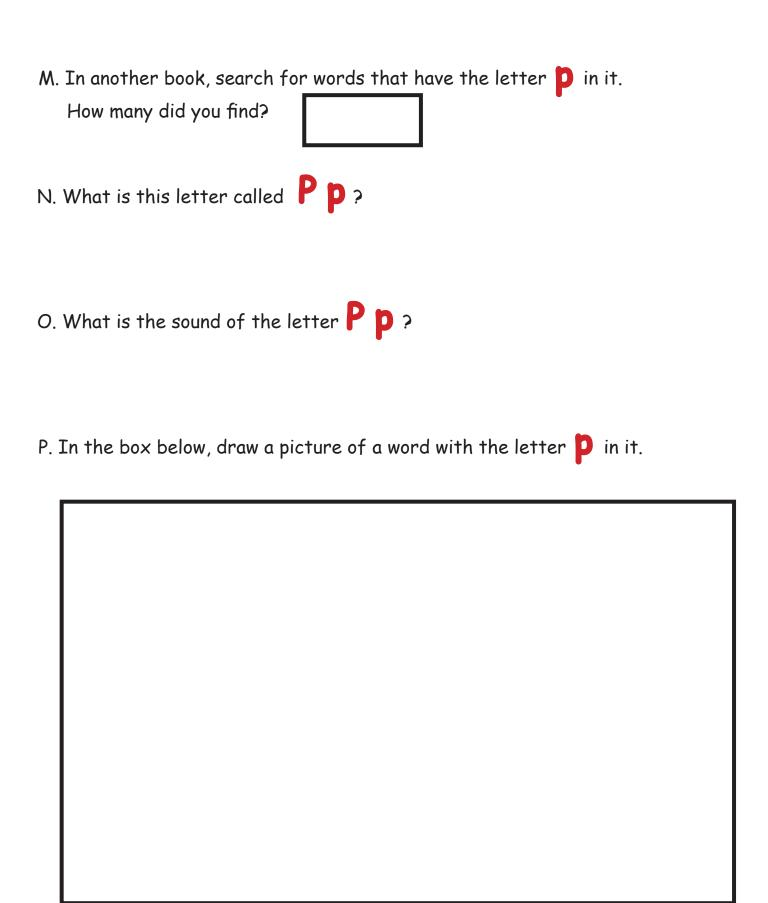
g o
m g
p m
e p
d d

K. Have someone say the names and sounds of the letters you have learned. Write those letters on lines below.

L. Circle the letter p in the words below.



@writephonics.com Letter Sounds



@writephonics.com Letter Sounds